Self Contained Ice Machine 120 kg

AF 103 XSafe

Scotsman[®] Ice Systems

Self Contained Ice Machine 120 kg

Item #:
Project:
Quantity:



FEATURES

- Produces granular shape ice flakes, 75% hardness.
- Electronically controlled operation, with self-diagnostic functions with external alarm lights providing operational information for early alert and fast diagnosis of operating issues.
- External Components constructed from corrosion-resistant stainless steel crafted for optimal aesthetic appeal through superior fit and finish.
- Ergonomically convenient, slanted & disappearing storage bin door.
- Front access for easier maintenance.
- Front-in, front-out airflow allows for built-in installations.
- XSafe: natural sanitation system, integrated inside the ice maker and operating automatically 24/7 to keep equipment clean & safe.

CONDENSING SYSTEM

Air cooled Water cooled

REFRIGERANT GAS

R134a

INTERNAL BIN CAPACITY

30 kg



AF 103 Flake ice Residual water content 25%

> VOLTAGE V/Hz/ph

230/50/1 230/60/1

RTIFICATION





OPERATING REQUIREMENTS

	Minimum	Maximum
Air temperature	10	43
Water temperature	5	38
Water pressure	1 bar (14 psi)	5 bar (70 psi)
Electrical voltage	-10%	+10%

ORTANT NOTICE:

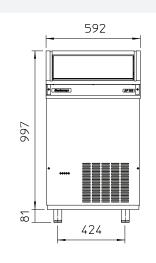
dels and specifications are subject the general genera

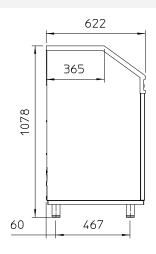
AF 103 XSafe

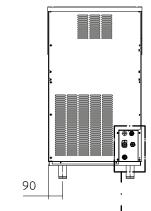
Scotsman[®]

Self Contained Ice Machine 120 kg

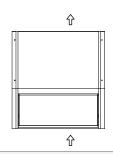
Item #: Project: Quantity:







AIR FLOW



UNIT OF MEASUREMENT: mm

- 1. 13/16" OD OVERFLOW DRAIN
- 2. 3/4" GAS WATER INLET
- 3. 3/4" GAS WATER OUTLET WATER COOLED UNIT ONLY
- 4. 3/4" GAS WATER INLET WATER COOLED UNIT ONLY
- 5. CORD SET

		<u> </u>
! ! ⊢	105	l i
<u> </u>	60	(3) ;
	55	_4
\$\text{\$\frac{202}{132}}\$\$	•	

UNIT DATA

Size (W x D x H) Net weight

592 x 622 x 1078 mm

66 kg

SHIPPING DATA

Carton (W x D x H)

670 x 690 x 1180 mm

Weight 74 kg

	3										
			h ice productio C Amb. / °C Wa		Energy consumption (*)		Water usage (*)	Instant power	Compressor	Circuit wires	Max. fuse size
Version	Voltage	10°C/10°C	21°C/10°C	32°C/21°C	kWh/	kWh/	l/h	w	w	No. x Ømm²	А
		kg	kg	kg	100 kg						
AF 103 AS	230/50/1	120	120	93	12.1	11.5	4.2	550	1200	3 x 1.5	10
AF 103 WS	230/50/1	110	108	90	11.8	10.5	32.0	440	1200	3 x 1.5	10
AF 103 AS	230/60/1	131	123	97	12.0	12.0	4.0	540	1400	3 x 1.5	10

^(*) Data refer to 32°C Amb. / 21°C Water temperature conditions



Pricing on any accessories shown can be found by keying the part number into the search box on our website.

The specifications listed in this brochure are subject to change by the manufacturer and therefore cannot be guaranteed to be correct. If there are aspects of the specification that must be guaranteed, please provide these to our sales team so that details can be confirmed.

www.wolflabs.co.uk

Tel: 01759 301142

Fax: 01759 301143

sales@wolflabs.co.uk

Please contact us if this literature doesn't answer all your questions.